
# VIBRATION ANALYSIS HARDWARE FOR **Portable Data** COLLECTION



# WHEN RELIABILITY MATTERS CONNECT TO CONFIDENCE

#### **Accelerometers**

There are many options for accelerometers used in portable vibration measurement and data collection. The choice may depend on sensitivity (output), configuration (top exit, side exit, biaxial, triaxial), or just physical size. The application may be very specific and require a unique accelerometer for just that series of measurements. No matter what the requirement, CTC can provide a sensor based on fit, form, and function for trending, alarming, and diagnostics.





#### **Portable Data Collector Cables**

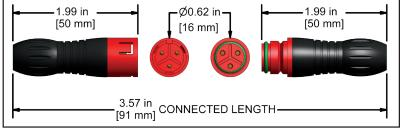
The most important thing to remember about data collector cables is safety. Do not get wound up in your work! It doesn't matter if you are using a coiled cable or a straight cable; a break-away safety connector can be a lifesaver.

When a data collector cable gets wrapped around a rotating shaft, it can be hazardous. It could result in a

life-threating injury to the analyst or severe damage to the data collector. Photo number 1 shows a data collector cable that wrapped around a rotating shaft with no break-away safety connector. Dimensions are the same for the SFT, but it has 5 pins/sockets for tri-axial applications.

Note that not only is the cable destroyed, but both connectors have been ripped off the cable. Photo number 2 shows a data collector cable that wrapped around a rotating shaft; however, the presence of a break-away safety connector protected the analyst from injury and saved the data collector from being severely damaged.







In this case, both ends of the cable were destroyed and a serious injury could have happened.



In this case, the safety connector saved the data collector and prevented a serious injury!

104-C22-OO6-K2C-SF **Coiled Data Collector Cable with Break-away Safety Connector** 

# **Coiled Data Collector Cables**

Coiled data collector cables are available in three fixed lengths. When extended, the cable lengths will be 6 ft (1,83 m), 10 ft (3,05 m), and 16 ft (4,88 m). All of the coiled cables feature a rugged black polyurethane jacket for maximum protection while maintaining flexibility. All coiled cables are halogen-free and meet the RoHS requirements.


Part	Use	Conductor Quantity	Shielding Method	Maximum Temperature	Cable Diameter	Wire Gauge	Ratings/ Certifications
CB104	Black Polyurethane, Heavy Duty, Coiled	2 Conductor	Braided Shield	250 °F (121 °C)	.210 in (5,3 mm)	AWG = 22	HALDGEN
		Compatible Connectors: D2C, D2CG, D2D, D2H, E, F, FHD, FX90, J2C, K2C, L, R2C, Z RoHS					RoHS
CB108	Black Polyurethane, Light Weight, Coiled	2 Conductor	Braided Shield	250 °F (121 °C)	.170 in (4 mm)	AWG = 24	HALDGEN
	Compatible Connectors: D2C, D2CG, D2D, D2H, E, F, FHD, FX90, J2C, K2C, L, R2C, Z				RoHS		
CB117	Black Polyurethane, Heavy Duty, Coiled	4 Conductor	Braided Shield	250 °F (121 °C)	.210 in (5,3 mm)	AWG = 25	HALDGEN
		n <mark>patible Connect</mark> o E2C, E3C, F2C, F3C		, Z			RoHS

# Straight Data Collector Cables

Straight data collector cables are available in multiple lengths, with popular sizes being 4 ft, 6 ft, and 10 ft. Longer lengths are available as required for balancing applications or remote access. All of the straight cables feature a rugged black polyurethane jacket for maximum protection and include a braided shield and an internal Kevlar or polypropylene fiber for maximum strength.

Part Number	Use	Conductor Quantity	Shielding Method	Maximum Temperature	Cable Diameter	Wire Gauge	Ratings/ Certifications
CB103		2 Conductor npatible Connec: , D2CG, D2D, D2H, I	Braided Shield with Drain Wire tors: E, F, FHD, FX90, J2C, I	250 °F (121 °C) <b>K2C, R2C</b>	.245 in (6 mm)	AWG = 20	UL RoHS
CB110		2 Conductor npatible Connec: , D2CG, D2D, D2H, I	Braided Shield with Drain Wire tors: E, F, FHD, FX90, J2C, I	250 °F (121 °C) <b>K2C, R2C</b>	.175 in (4,5 mm)	AWG = 20	RoHS
CB105		4 Conductor npatible Connec: , E2C, E3C, F2C, F30		250 °F (121 °C)	.245 in (6 mm)	AWG = 20	Rohs

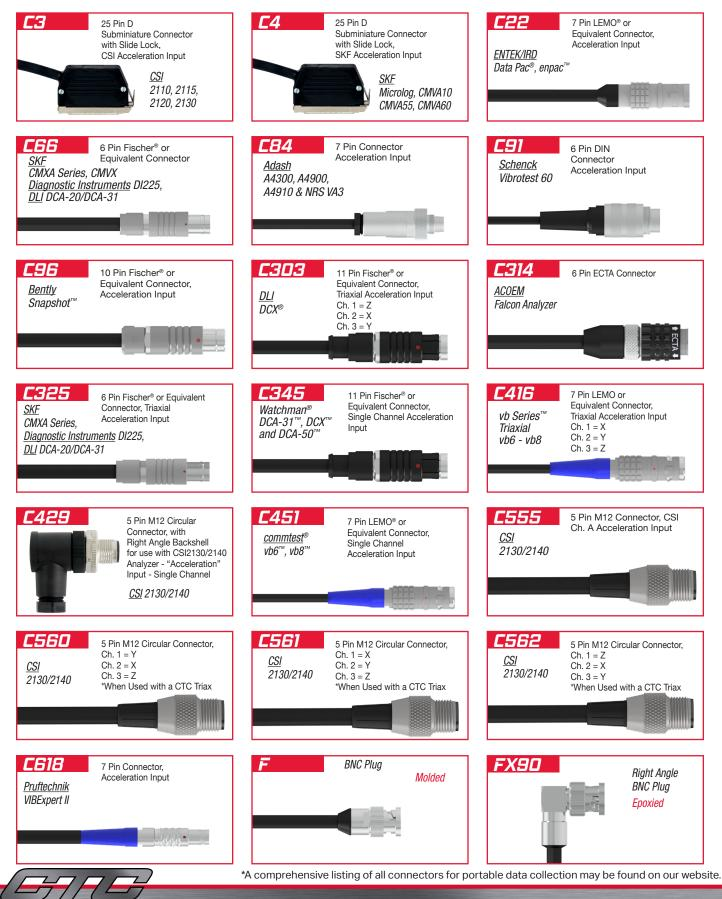
# **Cable and Connector Configuration**



CTC is the world leader in cables and connectors for industrial vibration analysis. Cables and connectors form the foundation of our company and the Unconditional Lifetime Warranty demands cables and connectors that demonstrate industrial strength. Since 1995, CTC has placed thousands of data collector cables in the field, and they are still providing the same high-quality measurements for which they were designed. Based on sound engineering principles and real-life experience in the field, CTC cables and connectors are unsurpassed for reliability and quality. They are the choice for the Vibration Analyst that demands an accurate measurement the first time and every time.



# Compatible CTC Connectors\* for Your Data Collector



## CTC Connectors\*\* for Your Accelerometer



\*\*A comprehensive listing of all connectors for accelerometers may be found on our website.

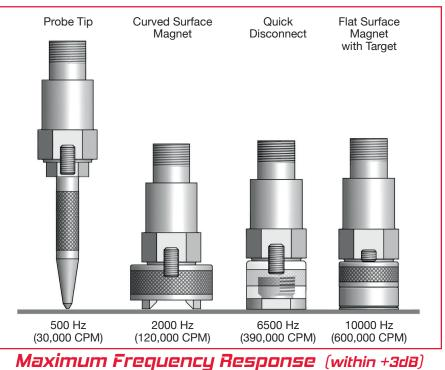
# Adapters for Your Convenience

BARB

CB907-1A BNC Plug to Binding Post Adapter for Stripped Cable Ends	CB908-1A 2 Pin MIL to BNC Plug Adapter, with Molded Reinforcement	CBBOB-1A 2 Pin MIL to BNC Jack Adapter, with Molded Reinforcement	CB910-1A
CB911-1A	CB911-3A	CB912-1A	CB913-1A
CB914-1A 2 socket mini MIL to 2 pin MIL adapter with heat shrink reinforcement	CB918-1A	CB919-1A Free constants of the second	EMPP 

#### Frequency Response/Mounting Techniques

The accuracy of your high-frequency response is directly affected by the mounting technique that you select for the sensor. In general, the larger the mounted surface area contact between the sensor and the machine surface, the more accurate your high-frequency response will be. High-frequency response is based on the sensor specified as well as the method of attachment (together as а system).



All of the illustrated techniques

may accurately obtain low-frequency response because low frequency is not based on the mounting system resonance of the sensor and attachment method. The ability to measure low-frequency vibrations will be a function of the sensor's specified capability to measure a given low frequency, and not dependent on the mounting technique chosen.

The response chart offers a general guideline for the range of portable mounting techniques available and the corresponding high-frequency response expectations.

## **Probe Tips Allow Easy Access to Measurement Points**



CTC's MH119 series probe tips connect directly to any standard 1/4-28 threaded accelerometer. Each probe is made of sturdy 300 stainless steel to ensure long term survival in harsh factory environments. Tips allow easy access to measurement points that are in difficult to reach areas such as cooling fins and guards.

Part Number	Length (A)
MH119-1A	2.5 in. (63,5 mm)
MH119-2A	4.0 in. (101,6 mm)
MH119-3A	8.0 in. (203,2 mm)

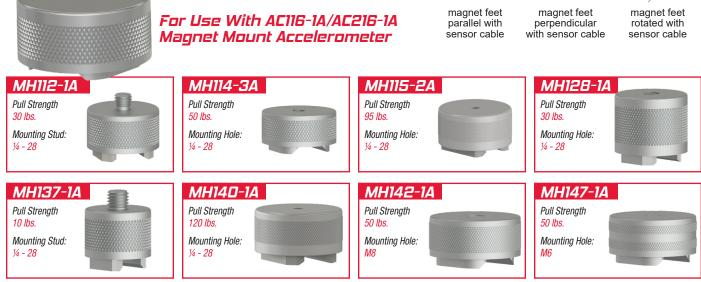
Rare Earth Magnetic Bases — Curved Surfaces

The MH214-3A Easy Positioning Curved Surface Magnet can be adjusted so that the two poles of the magnet can be parallel to the data collector cable, perpendicular to the data collector cable, or in any rotational reference to the data collector cable that you like. An aluminum hex wrench comes packaged with each magnet for easy adjustment.









#### Accelerometer Quick Disconnects



CTC's Accelerometer Quick Disconnects are ideally suited for triaxial sensor use.

They feature a convenient locating notch and an easy, quarter-turn connection.

## Rare Earth Magnetic Bases — Flat Surfaces



CTC is the world leader in the design and manufacture of industrial accelerometers, piezo velocity transducers, 4-20 mA vibration sensors, and proximity probes as well as all related mounting hardware, cabling, and junction boxes. Our products enable efficient vibration monitoring for predictive maintenance in a wide variety of industries. Industries served include cement, mining, petrochemical, food & beverage, auto, steel, wind, paper & pulp, power generation, water & wastewater treatment, pharmaceutical, hospitals, bottling, and more. Our mission is to offer the widest variety of accelerometers and vibration hardware products, which are compatible with data collectors and online monitoring systems, as well as the tools for installation.



The CTC product line features vibration analysis hardware for heavy industry.

All CTC products are backed by our unconditional, lifetime warranty. If any CTC product should ever fail, we will repair or replace it at no charge.

All stock products qualify for a full refund if returned in new condition within 90 days of shipment. Build to order products qualify for a 50% refund if returned in new condition within 90 days of shipment. Custom products are quoted and built specifically to the requirements of the customer, which may include completely custom product designs or private labeled versions of standard products for OEM customers. Custom products ordered are non-cancellable, non-returnable and non-refundable.

